# Ahlstrom Onboarding Guide

SAP ARIBA @ AHLSTROM

How to complete the Ahlstrom onboarding process through SAP Ariba



## Introduction



This guide explains each question in the Ahlstrom registration questionnaire and provides guidance and examples on what to input. Please also note, that in some cases the questions have an info box, which gives further information on what to answer and in what format. All mandatory fields are marked with a red asterisk (\*) If you receive an error message, you can hover your mouse over the red asterisk (\*) to see the detailed error message and how to correct it.



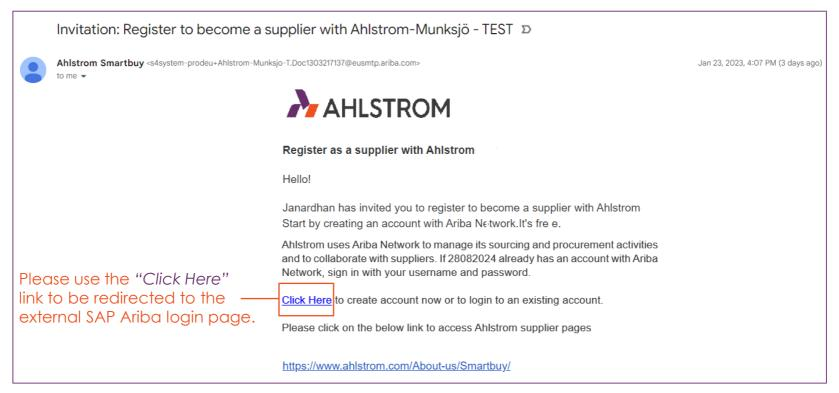
For support on the onboarding process, please contact your local Ahlstrom contact. For general inquiries please contact the following e-mail address:

smartbuy@ahlstrom.com



# Step 1: Receiving an invitation

To initiate the registration process you will receive an invitation by e-mail. The sender is Ahlstrom Smartbuy (....@eusmtp.ariba.com / ....@ansmtp.ariba.com). You might have to check your junk folder but you can also choose to whitelist this sender in advance, before receiving the invitation.

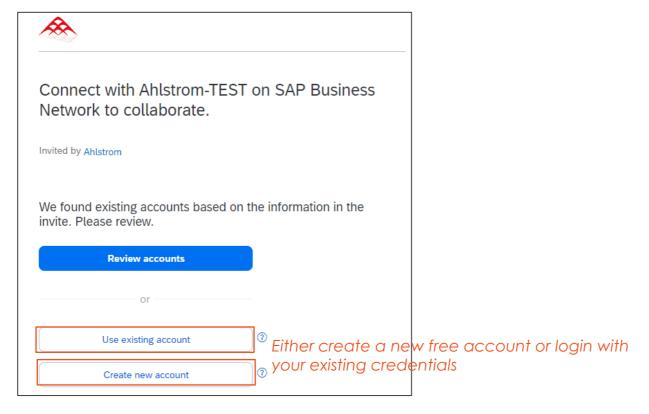


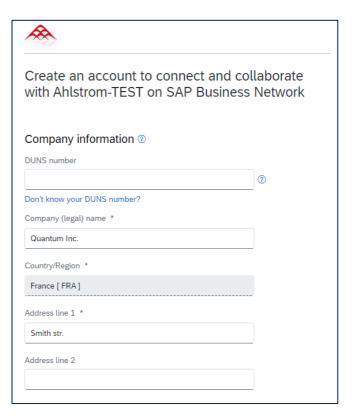




# Step 2: Signing in / Creating an account

Once redirected, you will have the option to sign in to your existing SAP Business network (AN ID) account or to create a new account. Please choose the option applicable for you.



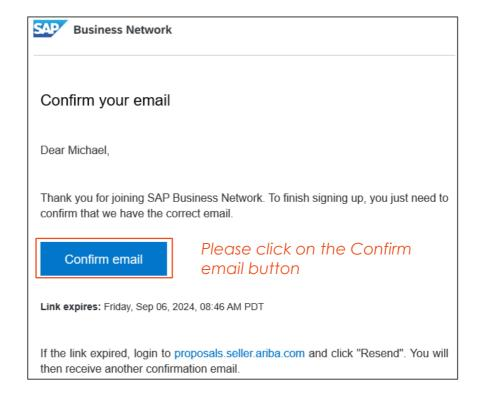


Sign in or Create an account, after which you will be redirected to Ahlstrom's registration questionnaire. In the case that you create a new account, please provide SAP Ariba with basic information on your company. This information can be updated after creating the account.

# Step 2: Creating an account

Once you have created an account, you will receive an email from Ariba (<u>ordersender-prod@ansmtp.ariba.com</u>) in order to confirm your email.

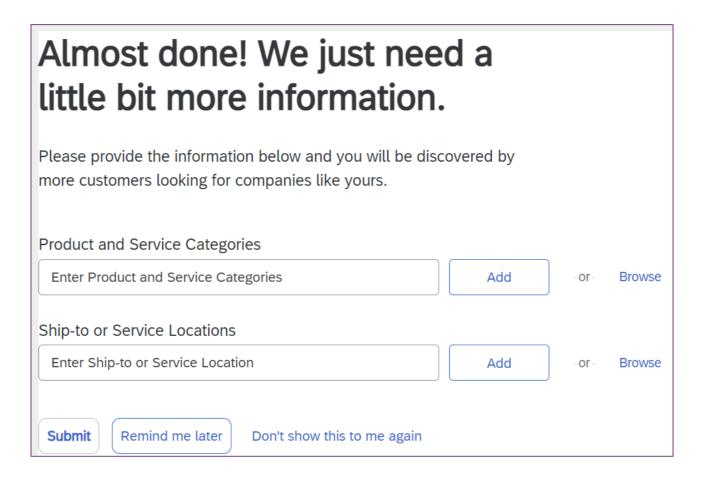
# Please confirm your email address Check your email at and follow the steps in the email to confirm your email address in the next 72 hours. > If you did not receive the email:





# Step 2: Signing in / Creating an account

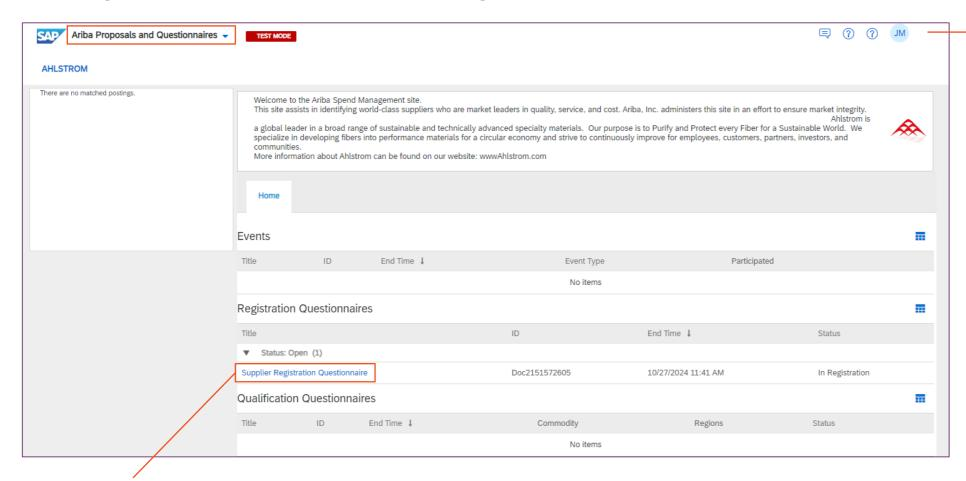
When signing in for the first time, the system will ask you to complete Product and Service Categories as well as Ship-to or Service Locations.





# Step 2: Signing in / Creating an account

Once signed in, the Ahlstrom dashboard page will appear:

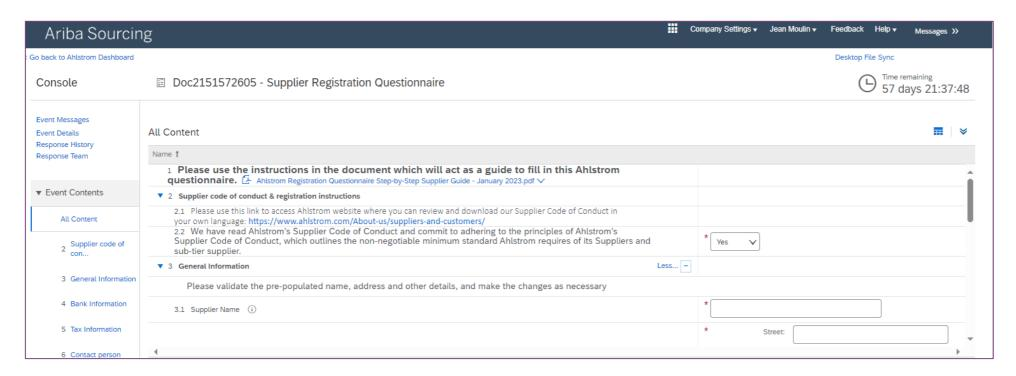


TIPS: you can always access to the Ahlstrom dashboard by selecting "Ariba Proposals and Questionnaires AHLSTROM" section



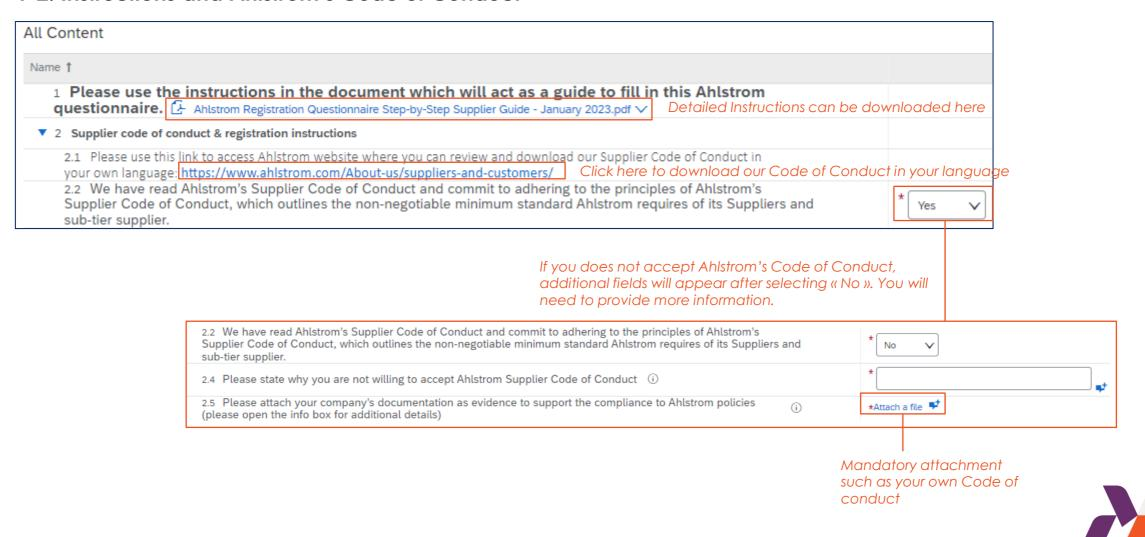


You will now see Ahlstrom's registration questionnaire. Please complete the questionnaire and provide bank, tax and general information. You will be asked to provide a bank certificate validated by your bank and documentation validating your tax details. You will also be asked to accept Ahlstrom's Supplier Code of Conduct.

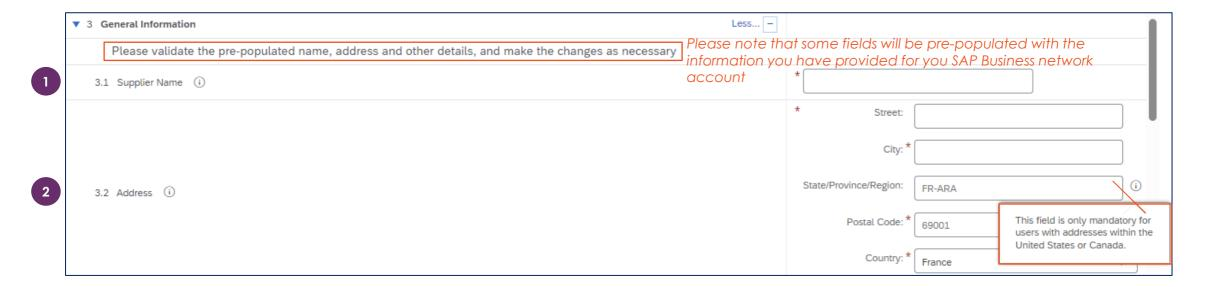




### 1-2. Instructions and Ahlstrom's Code of Conduct



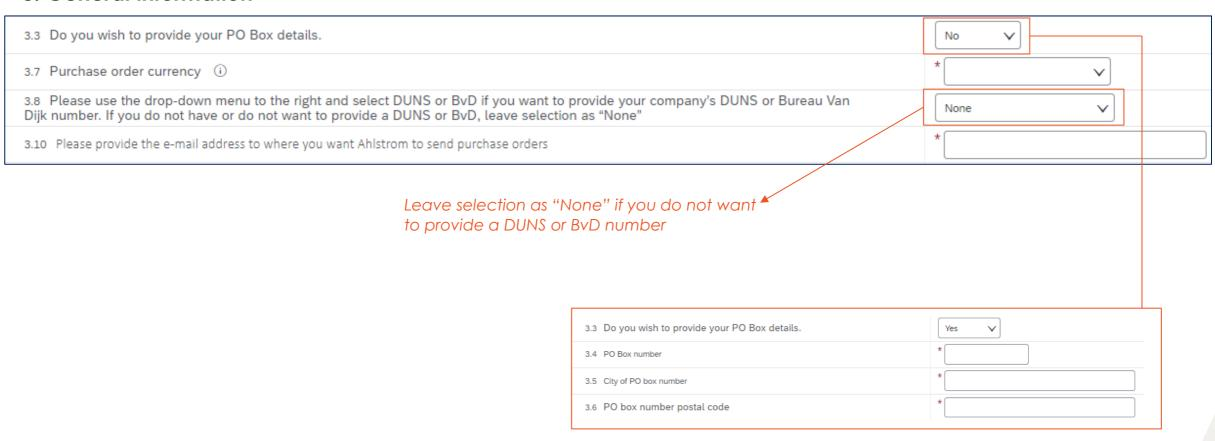
### 3. General information



- 1 Write your company's official name
- Write your company's address details



### 3. General information



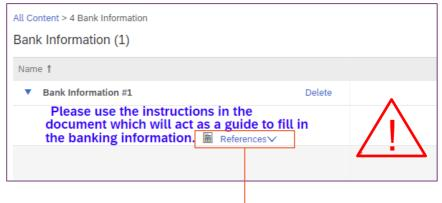
If question 3.3 answered « Yes », please provide all PO box details



### 4. Bank information







Please download bank key instructions here



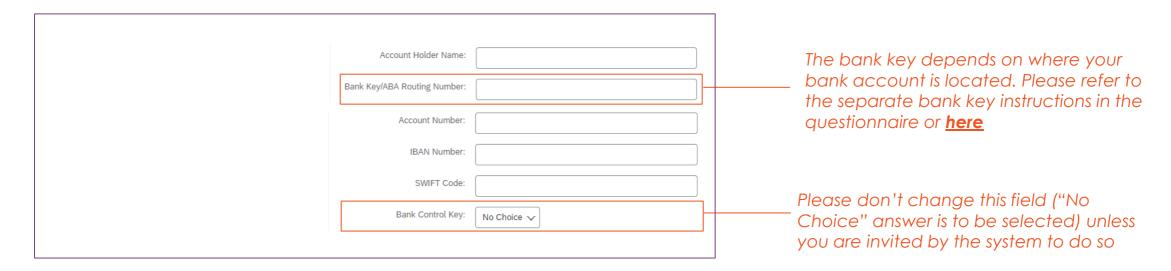
### 4. Bank information

	* Bank Type:	Domestic 🗸
Please enter all the informations you have. The system will prompt you if a mandatory field is left empty when saving the bank information. The red asterisk (*) will indicate what is missing. By hovering your cursor on the asterisk, you will see detailed instructions.	Country/Region:	France
	Bank Name:	
	Bank Branch:	
	Street:	
	City:	
Bank account information	State/Province/Region:	
	Postal Code:	



### 4. Bank information

Please make sure that ALL the fields below are completed (even if there is no asterisk):





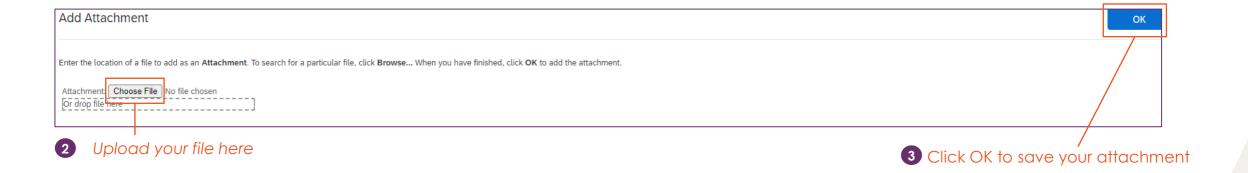
### 4. Bank information

Please use the "Attach a file" link to upload a bank certificate signed and/or stamped by your bank. The document type can vary depending on your country, but it must be validated by your bank.

Please attach a bank certificate for the indicated bank account

This document should be signed/stamped by your bank & confirm the bank details you have entered to Ahlstrom registration questionnaire (e.g. IBAN number, BIC, address, bank name)

Click here to attach your bank certificate



4 Please click on Save once you have completed the bank information



**Tips:** You can also add additional bank accounts by clicking on "Add an additional Bank Information" at the bottom of the page:



Add an additional Bank Information

Please start by selecting your

### 5. Tax information

5.1 Please enter your tax details

country. The country selection will determine what information is needed Country/Region: (i) France (FR) Tax Name Tax Type Tax Number France: VAT Registration Number Organization - (input is mandatory) France: SIRET Number - (input is Organization mandatory)

Organization

Attach a file here

France: SIREN Number - (input is

mandatory)

\*Attach a file

- 5.2 Please attach documentation which supports the provided tax information.
- Please input the tax details as they are stated in your company registration information. When you save or submit the questionnaire, the system will prompt you if the tax format is inputted incorrectly. Please hover your mouse on the red asterisk (\*) to see details about what syntax/format is expected.

(i)

We ask that you attach documentation which supports the tax information you are providing. In many cases this can be a copy of your company's registration certificate or another document which shows your company name and the tax identification number(s) associated with your company. In example, French suppliers should attach their KBIS. The document types vary a lot globally, our requirement is that you provide some document detailing the company name and related tax identification numbers, such as VAT, CNPJ, EIN etc.



### 5. Tax information



If you are based in Italy, India, South Corea, China or Brazil, tax documents or other mandatory information will appear after selecting your country





### 6. Contact details

Please complete contact details of your company's contact person to Ahlstrom

▼ 6 Contact person	
6.1 First Name	*
6.2 Last Name	*
6.3 Telephone	*
6.4 Email address	*



### **Submit Entire Response**



- 1 Please use this button to submit your questionnaire for our review and ensure that we can continue the onboarding process
- 2 This button will reload your latest saved answers.
- 3 Please use this button to save a draft version of your response. This is useful when you do not have the time to finish the questionnaire and need to continue later.
- 4 This button can be used to send a message through the system. We do however recommend that you send an e-mail directly to your local Ahlstrom contact if you have any questions.
- 5 This button allows you to import answers from excel, but you can not import attachments. We dot recommend using this button.



After you have submitted the Ahlstrom registration questionnaire and it has been approved, you are registered as a supplier.

If you have received an invitation to complete the Qualification questionnaire, you need to complete the Qualification questionnaire first (as described in Step 4).

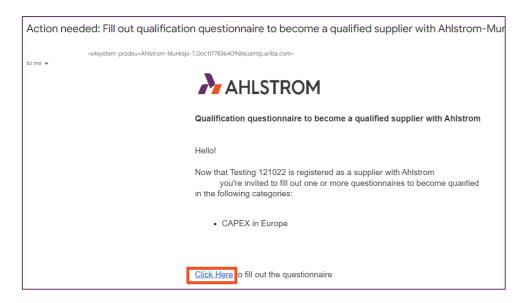
If not, you can already receive Purchase Orders and transact with us now.

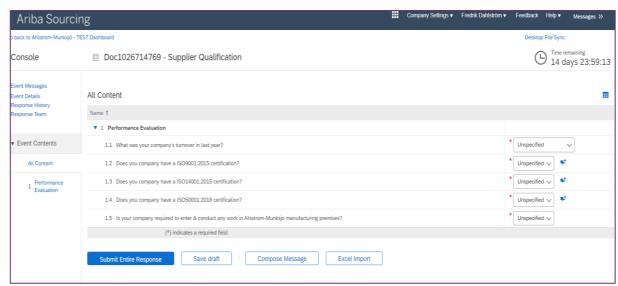


# Step 4: Qualifying as an Ahlstrom supplier

If you are concerned by a Qualification questionnaire, you will receive a separate invitation for the qualification process.

You could access to the Qualification questionnaire in the same way as to the Registration questionnaire.





The standard qualification questionnaire only consists of a few questions and you have the opportunity to upload ISO certificates. If you are a contractor that will enter any of Ahlstrom's premises, you will also have to answer health and safety questions. The questions in the questionnaire will depend on what category you are supplying.



# Congratulations!

If you have completed all the steps in this guide, you are now a fully registered and qualified supplier to Ahlstrom.

